# DOXIMITY RESIDENCY NAVIGATOR

# **Our Residency Research Methodology**

Doximity's Residency Navigator is a tool built to help medical students make informed residency decisions and to increase transparency in the residency match process.

Residency Navigator is comprised of three major parts — (1) current resident and recent alumni satisfaction data, (2) reputation data, and (3) objective data. Satisfaction data is derived from satisfaction survey responses from each residency's current residents and recent graduates. Reputation data is derived from nomination survey responses, which is limited to board-certified physicians in that specialty and is alumni-weighted. Objective data is compiled from a variety of public sources as well as our proprietary Doximity database, which covers all U.S. physicians, regardless of that physician's Doximity membership status.

The Residency Navigator user experience begins with a personalized search. Access to the public is limited in scope, whereas medical student and physician members of Doximity can customize extensive search parameters such as geography, training environment, program size and fellowship/subspecialization rates (for more information, see Program Page Data below). From the search page, members select search parameters to generate a personalized list of programs that best suit their preferences and career goals, or browse a national map of programs in their specialty of interest. Each searcher can then explore detailed, program-level information by accessing individual residency program pages, including a new "people like you" section that highlights notable alumni such as those who graduated from the searcher's own medical school and attended that residency program. Medical students can also bookmark programs to their favorites list to organize and add private, personalized notes about each program as they go through the application interview process and prepare their Rank Order List.

The following document provides a detailed overview of the definition, source and data methodology used in the Residency Navigator.

# **Table of Contents**

- Resident Satisfaction Survey
- Reputation Data Among Board Certified Physicians
- Measurement of Research Output
- Program Page Data



# **About Doximity**

Doximity is the largest online professional network for U.S. physicians. Its comprehensive physician database includes every United States physician as identified by their National Provider Identifier (NPI) number. Physician information is compiled from hundreds of sources including the United States Department of Health and Human Services NPI Registry, state medical boards, and specialty boards (e.g. American Board of Medical Specialties, American Board of Surgery). Doximity's proprietary database is additionally bolstered by registered and identity-verified physician members who review and update their profiles to provide an additional set of primary data.

# **Resident Satisfaction Survey**

All verified physician members who are current residents or recent residency graduates and meet eligibility criteria may review their residency program experience in the Resident Satisfaction Survey.

## Eligibility criteria:

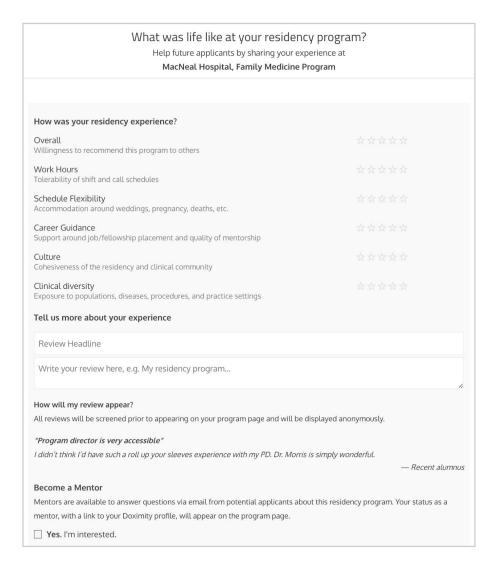
- Have completed at least one year of an eligible residency
  - OR have graduated from an eligible residency within the past 10 years
- Residency was a U.S. based M.D. program in the following specialties:
  - Anatomic & Clinical Pathology
  - Anesthesiology
  - Child Neurology
  - Dermatology
  - Diagnostic Radiology
  - Emergency Medicine
  - Family Medicine
  - Internal Medicine
  - Interventional Radiology
  - Medical Genetics
  - Medicine/Pediatrics
  - Neurological Surgery
  - Neurology
  - Neuclear Medicine
  - Obstetrics & Gynecology
  - Ophthalmology
  - Orthopedic Surgery
  - Otolaryngology
  - Pediatrics
  - Physical Medicine & Rehabilitation
  - Plastic Surgery
  - Preventative Medicine



- Psychiatry
- Radiation Oncology
- Surgery
- Thoracic Surgery
- Urology
- Vascular Surgery

Responses are anonymized before publication and users are allowed one response for the satisfaction survey.

A screenshot of the Satisfaction Survey is below:





# **Reputation Data Among Board Certified Physicians**

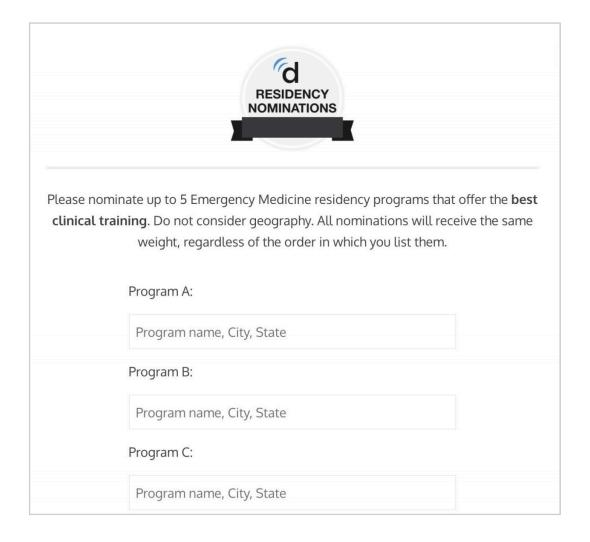
Eligible physicians who were Doximity members were prompted to submit nominations when they signed in to the Doximity website or via email. Eligible physicians who are not Doximity members were also able to share their nominations by registering and verifying with Doximity before the end of the survey period.

Eligibility to participate in the survey is determined by a physician's board certification (see table below):

Program	Board	Specialty
Anatomic & Clinical Pathology	American Board of Pathology	Anatomic & Clinical Pathology
Anesthesiology	American Board of Anesthesiology	Anesthesiology
Child Neurology	American Board of Psychiatry & Neurology	Child Neurology
Dermatology	American Board of Dermatology	Dermatology
Diagnostic Radiology	American Board of Radiology	Diagnostic Radiology
Emergency Medicine	American Board of Emergency Medicine	Emergency Medicine
Family Medicine	American Board of Family Medicine	Family Medicine
Internal Medicine	American Board of Internal Medicine	Internal Medicine
Medical Genetics	American Board of Medical Genetics & Genomics	Medical Genetics
Medicine/Pediatrics	American Board of Internal Medicine & Pediatrics	Medicine/Pediatrics
Neurological Surgery	American Board of Neurological Surgery	Neurological Surgery
Neurology	American Board of Neurology	Neurology
Nuclear Medicine	American Board of Nuclear Medicine	Nuclear Medicine
Obstetrics & Gynecology	American Board of Obstetrics & Gynecology	Obstetrics & Gynecology
Ophthalmology	American Board of Ophthalmology	Ophthalmology
Orthopaedic Surgery	American Board of Orthopaedic Surgery	Orthopaedic Surgery
Otolaryngology	American Board of Otolaryngology	Otolaryngology
Pediatrics	American Board of Pediatrics	Pediatrics
Physical Medicine & Rehabilitation	American Board of Physicial Medicine & Rehabilitation	Physical Medicine & Rehabilitation
Plastic Surgery	American Board of Plastic Surgery	Plastic Surgery
Preventative Medicine	American Board of Preventative Medicine	Preventative Medicine
Psychiatry	American Board of Psychiatry & Neurology	Psychiatry
Radiation Oncology	American Board of Radiology	Radiation Oncology
Surgery	American Board of Surgery	Surgery
Urology	American Board of Urology	Urology



Each physician could nominate up to five residency programs via a survey similar to the one below:



The results of the past three years of nomination surveys are pooled in order to calculate reputation.

To account for self-nominations, all nominations were classified as alumni and non-alumni responses. Alumni (self) nominations are weighted by a static value less than that of a non-alumni nomination. Then they are further weighted by the inverse size of the program's alumni. This is to make sure that larger programs don't have a self-vote advantage. Additionally, nominations from physicians who graduated more recently are weighted more than physicians who graduated less recently.

Given Program Directors' intimate knowledge of residency training curriculum, we now give more weight to Program Director nominations than that of a non-alumni response.

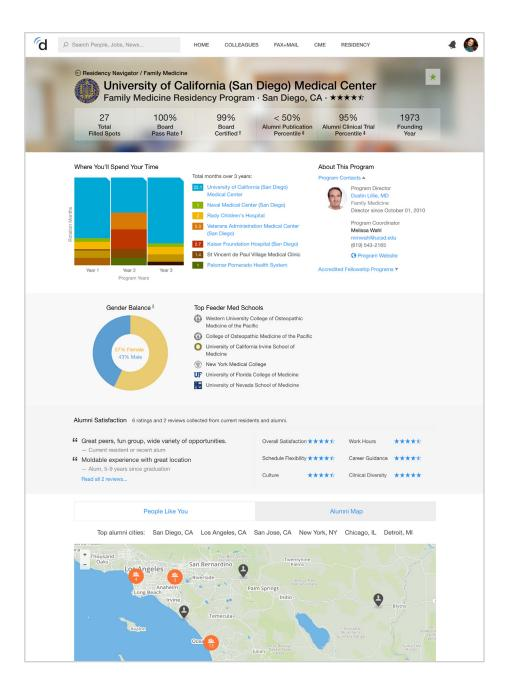
## **Measurement of Research Output**

Doximity profile data of U.S. physicians was used to calculate research output score for each residency program's current residents and recent alumni base. This score was calculated from a combination of the collective h-index of publications authored by alumni graduating within the past 10 years, the ratio of current residents and recent graduates publishing, as well as research grants awarded and participation in clinical trials. Each program's alumni research output was then compared to all other programs within the same specialty to create a percentile score. Research Output may be refreshed periodically to account for new alumni publication and clinical trial data. These updates may affect the Research Output sort order.



# **Program Page Data**

An example program page is below. These complete pages are available to signed-in members only.



The following section provides further explanation of the main data listed on the program page not explained on the page itself. Unless otherwise specified, objective data derived from the Doximity database covers all physicians, regardless of Doximity membership status. Program pages may be refreshed throughout the year to account for updated data such as new alumni publications, fellowships, board certifications and practice settings. This may affect the Research Output, Percent Subspecialize and Percent Board Certified rates as well as their respective sort orders.



#### Alumni Publication Percentile

Publication percentile is calculated from a combination of the collective h-index of publications authored by program alumni. Data is derived from publication analysis of alumni who graduated within the past 15 years, regardless of Doximity membership status.

#### Alumni Clinical Trial Percentile

Alumni clinical trial percentile is calculated from clinical trial and grant data derived from Doximity profiles of alumni who graduated within the past 15 years, regardless of Doximity membership status.

## ■ Top Sub-Specialties by Alumni

Sub-specialty percentages and common subspecialties are derived from Doximity profile data of alumni who graduated within the past 10 years, taking into account current sub-specialty, board certification, and fellowship data. The most common sub-specialties for alumni following their residency are displayed. Discrepancy between the overall percentage who subspecialize and the aggregate top sub-specialty percentages may exist because some physicians may have more than one subspecialty listed.

#### Gender Balance

Gender balance percentage is derived from Doximity profile data of current residents and alumni who graduated within the past 10 years, regardless of Doximity membership status.

#### Feeder Medical Schools

Feeder medical school data is from Doximity profile data of alumni who graduated within the past 10 years. The most common medical schools among the alumni of a given residency are displayed.

## Satisfaction Ratings & Reviews

Data is derived from the responses of verified physician members who are current residents or recent alumni (having graduated from residency in the last 10 years) of the particular program. Responses are anonymized before publication. Published data reflects the 6 questions and 1 free text review prompt of the Satisfaction Survey instrument:

- Overall satisfaction: Willingness to recommend this program to others.
- Work hours: Tolerability of shift and call schedules.
- Schedule flexibility: Accommodation for weddings, pregnancy, deaths, etc.
- Career guidance: Support around job/fellowship placement; quality of mentorship
- Culture: Cohesiveness of the residency and clinical community
- Clinical diversity (Non-surgical residencies): Exposure to populations, disease procedures, and practice settings

## Alumni Metro Areas

Data is derived from Doximity user profile data of alumni who graduated within the past 10 years. Metro areas are as defined by the U.S. Census Bureau.

#### Alumni Map

Data is derived from Doximity user profile data. When an alumni population is significantly large, a subset of profiles will be displayed.

Should you have any questions regarding this methodology, or marketing and press guidelines, please contact us at residency@doximity.com.

